## **Message From the Executive Director**

In 2012, The Guidance Center did much more with less. We stretched our available funding and saw more clients and delivered more direct service than any year in our 75 year history. The only way any organization or business can accomplish more with less is by finding savings and efficiencies or



by working harder and longer hours. We found ways to work harder and live more frugally so that more people could be served.

Despite the recovery of our nation's economy, social services systems in Kansas are still living on extremely limited resources while experiencing growth in demand for services. State Hospital utilization is up also and TGC does all it can to provide community based alternatives while operating on less State funding. No one who asked for a service in 2012 was denied that service due to lack of funding as a sole reason. However, we are extremely worried about the future as more and more people seeking services have no insurance to pay for their care. I believe we have reached our limit of providing services to everyone regardless of their ability to pay. We will be talking with State and local officials about this crisis of support and we will attempt to find ways to restrict services without putting clients or our community in danger. It is clear that we cannot continue on the present course and maintain our financial viability. We must balance our budget each and every year and I will continue to commit TGC to fiscal accountability

The Guidance Center can boast of many accomplishments in 2012. Our staff of committed professionals continues to amaze me with their creativity and stubborn commitment to see their clients reach their treatment goals. TGC has the brightest and most accomplished professional staff and I believe there is no better place for someone to receive behavioral healthcare. In this report you will find detailed information about who we helped and how we accomplished our work. I look forward to 2013 as we attempt to maintain our quality service while at the same time increasing our financial resources.

Keith Rickard
Executive Director

## **TGC EXECUTIVE TEAM**

Executive Director Keith Rickard, LCP, MBA
Operations Director Kate Werring, LSCSW, ACSW
Clinical Director David Barnum, Ph.D., LP
Community Based Services Director
Samantha Adams, LMSW

Medical Director William Warnes M.D.
Finance Director Jerry McDonald, MBA
Information Systems Director Erik Nyberg, MHSA
Human Resource Director Kristin Robinson, PHR

The Guidance Center Staff and Board of Directors wish to express our sincere gratitude to the individuals and businesses who provided financial support to our organization and its mission. Your 2012 investment enabled us to provide mental health services to nearly 2,000 uninsured and underinsured individuals living in our communities.

## **2012 DONORS**

Kaaz/Lexeco Construction **Mutual Savings** Country Club Bank Reilly & Sons Insurance Geiger Ready-Mix **Great Western Manufacturing UMB** Bank **Exchange National Bank** Commerce Bank Katherine Frandsen Midwest Material Trucking **Enterprise Rental** Steve & Kathy Meyer Loren Lutes Jerry Gies Tim Marshall Paul Moccia Rea Laflin Aggie Asher Pat Happer Laura Batson lim Krone James Tweed lav Byrne Advantage Printing Gerald Sazama Keith & Janet Rickard Grady Barksdale Amy Zimmerman Ken Wente Armstead RPS Hallier, Reed & Associates, Inc. Kendell Casey J R Reilly **Beverly Domann** Kevin and Brenda Waller **Bob Doane** James Bengtson Kim Brown Brent Lovett Janet Casida Kramer and Associates Janet Myers Brent Wente Kristen Robinsor Leavenworth Paper & Office Supply Brian Tevis Jasmin Marquez Carol Toney Jason Jenkins Lorinda Shockley-Wente Carolyn and Lou Klemp Jayne Aylward Markus Calahan CH Guenther & Sons, Inc. Jeff Kaaz Martha Kaaz Cheryl and Matthew Mathis Jeffrey Copeland Mary Jo Springe Jennifer Hottman Citizens Savings and Loan Mary Werring Megan Thomas City Wide Maintenance Jennifer Kelly Connie Barnum Jennifer Layton Michelle Wilson Craig Scott Jerome E. Reilly Mike Wood Curtis Cassel Jerry McDonald Nancy Coaker **Daniel Dubois** Lori Libel Nanette Bales Darren Jordan Joanna Low Patricia Quinley David Barnum Jocqueline Butler Patrick Yancey David Elsbury Jody Kaaz Pete Zevenbergen David Johnson Joe Thorne Ric Dalke Deborah Brooks Joel Erickson **Richard Dubois** Desiree Bailey JoEllen Hinz Rick Westberg Donna Fisher JoEtta Kaaz Robert Feverherm II Dorothy Magner John D'Agostino Ron Wente Ed Nittler Johnette Clark Ronald Romig Elaine Atkins Josette Berg Ryan Butler Elizabeth Hall Judy Hilyard Samantha Adams Eric Wright Julie Kowalewsk Sarah Tenfelde-Dubois Erik Nyberg Juvenal Pulido Sharon Kiely Frank & Anne Glover Karen Cole Stephen & Vicky Kaaz Fred Hope Karen Sondergaard Sue Mulcahey Matt & Kellie Galley The Klotz Agency Gary Wente Genoa Healthcare The Sunflower Foundation Tracy Gallaway

## 2012 BOARD OF DIRECTORS

Atchison County Jim Krone Rea Laflin, Treasurer Paul Moccia Aggie Asher

Courtney S. Turner Charitable Trust

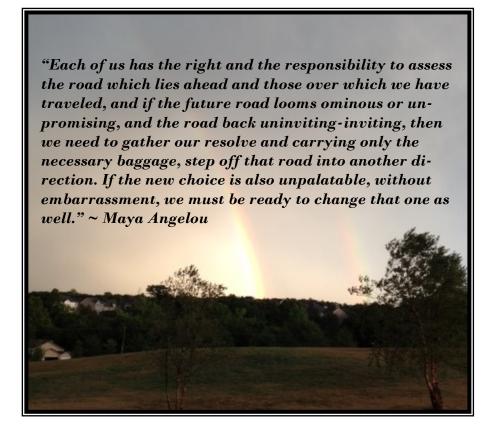
Jefferson County
Pat Happer
Loren Lutes
Tim Marshall
James Tweed

Leavenworth County
Jay Byrne, President
Jerry Gies, Secretary
Kathryn Meyer, Vice President
Laura Batson

## THE GUIDANCE CENTER

**Atchison, Jefferson & Leavenworth Counties** 

Promoting Healthy Communities by providing integrated behavioral health care services and partnering in the delivery of general healthcare to those we serve.



# **2012 ANNUAL REPORT**TO OUR INVESTORS & STAKEHOLDERS



## THE GUIDANCE CENTER

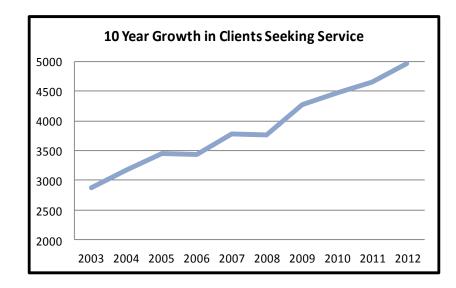
500 Limit St., Leavenworth, KS 66048 - 913-682-5118

201 Main Street , Atchison, KS 66002 - 913-367-1593

1102 Walnut St. 66066, Oskaloosa, KS - 785-863-2929

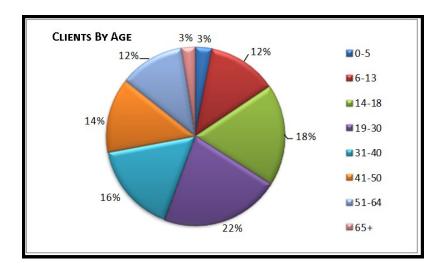
www.theguidance-ctr.org

The Guidance Center provided behavioral health services for 4,960 residents in 2012. This was a 6.5% increase over 2011. Of those seen, 1,791 were uninsured, and received services based upon a slide fee scale.

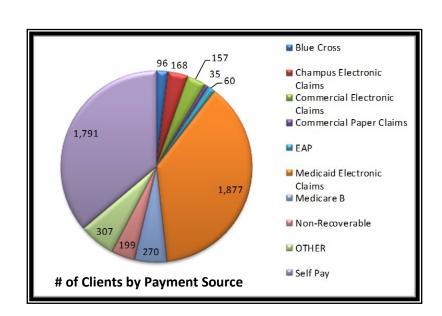


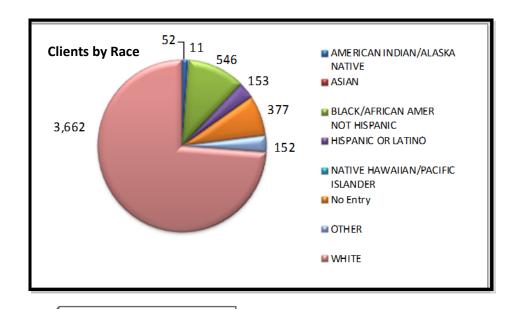
TGC has experienced an 80% growth in the number of clients seen since 2003.

	I	T
Revenue	2012	2011
For services provided, TGC billed clients:	\$ 10,031,099	\$ 10,463,683
But because of required contractual and other allowances, and the inability of patients to pay in full, TGC wrote off:	\$ 2,877,742.	\$ 2,395,713
Therefore net from patient services were:	\$ 7,153,357	\$ 8,067,970
In addition TGC received:		
State Aid:	\$ 323,826	\$ 323,826
County Taxes:	\$ 192,790	\$ 203,195
Grants , Donations & Other	\$ 1,364,186	\$ 844,884
Total Operating Revenue:	\$ 9,034,159	\$ 9,439,875
Operating Expenses		
TGC Paid:		
For Salaries, Wages, and Employee Benefits:	\$ 7,178,167	\$ 7,316,052
Supply and ancillary services, and depreciation	\$ 1,790,167	\$ 2,052,853
Total Operating Expenses:	\$ 8,968,334	\$ 9,368,905
Excess of Revenue Over Expenses	\$ 65,825	\$ 70,970



DIRECT SERVICE HOURS	2012	2011
Outpatient Therapy, Med Management & Groups	26,844	21,382
Youth Case Management	20,607	22,496
Early Childhood Case Management	3,440	2,558
Youth Psychosocial	60,604	55,999
Psychosocial EC	13,496	14,721
Youth Attendant Care	10,429	11,589
Parent Support	2,504	2,785
Home Based Therapy	450	18
Respite	939	904
Adult Case Management	9,130	9,406
Adult Psychosocial	12,937	16,187
Federal Probation & BOP	2,492	1,796
Peer Support	166	401
Adult Attendant Care	411	643
Emergency Services	2,226	1,385
TOTAL	166,675	162,170

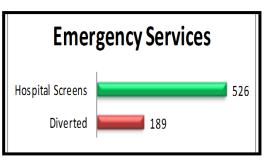




In 2012, The Guidance Center identified and provided services for 31 homeless individuals with serious mental illness through our Program for Assistance in Transition from Homelessness Grant. We helped 12 of those individuals attain permanent housing, 10 transitional housing, 7 earned income, 4 SSI/SSDI or VA benefits, and 1 obtained medical insurance.

The cost for hospitalization at Rainbow (the closest state supported facility), is \$632.00 per day. The average length of stay is 12 days. The cost of community based services averages \$125 per day. By diverting 189 individuals from hospitalization, TGC saved tax payers approximately \$1,149,876.

#### **CLIENTS BY DIAGNOSIS** Affective Disorders 1,319 ADHD/Disruptive Behavior 564 Substance Abuse Related 257 Schizophrenia 250 **Anxiety Disorder** 371 Adjustment Disorder 470 **Eating Disorder** 2 Impulse Control Disorder 37 V-Codes 54 Personality Disorders 22 Other Diagnosis 1,717



Unduplicated Clients Served by County	2012	2011	% Change
Atchison County Residents	1,141	1,063	+8.3%
Jefferson County Residents	589	585	+0.9%
Leavenworth County Residents	2,832	2,639	+7.6%
Out of County Residents	398	371	+2.8%
TOTAL	4,960	4,658	+6.5%
TOTAL SERVED EXCLUDING NON-RESIDENTS	4,562	4,287	+6.4%